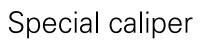
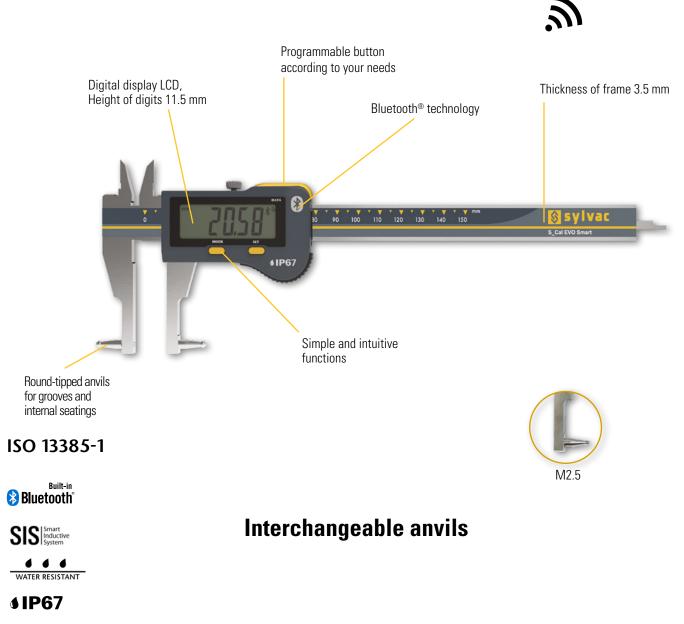
😵 sylvac



DESCRIPTION

- High-quality, ergonomic caliper with integrated Bluetooth® system
- Equipped with interchangeable M2.5 keys with hard metal ball Ø 2.5 mm, for all kinds of internal measurements from 34 mm with these keys.
- 3.5 mm thick hardened and ground stainless steel frame
- New extra-large display unit with 11.5 mm high digits
- Convenient push button for sending data that can also be programmed with another function
- Memorising the original position even when the instrument is switched off
- Measuring range 150 mm with rectangular depth rod
- Protection class IP67
- Wheel available as an option



* SIS

С

(')

S_Cal EVO

SMART POINTS JAWS

Built-in

🚯 Bluetooth°



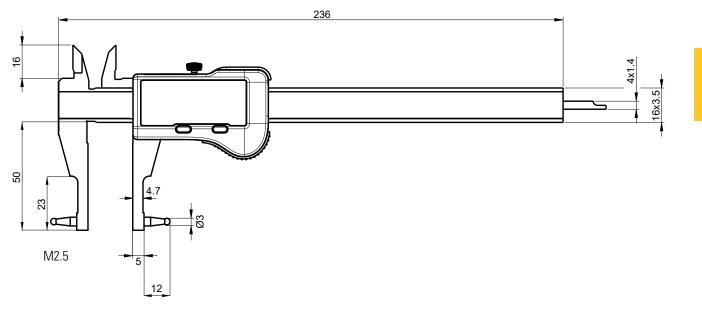


S_Cal EVO

Special caliper

DIMENSIONAL DRAWING

SMART POINTS JAWS



TECHNICAL SPECIFICATIONS

		810-1601
Measuring range	mm	150
Max. Error G - external measurements	μm	20 ¹⁾
Max. Error - internal measurements	μm	20-30 ²⁾
Depth rod	mm	— 4 x 1.4
Protection rating according to IEC 60529		IP67
Output data		Bluetooth [®] wireless technology*
Functions		Zero setting, Preset (max 999.99), mm/inch, Hold, Data
Smart Inductive Sensor		•
$^{1)}$ 0-150 mm : 20 μm / ISO13385-1 $$^{2)}$$ Ø4-25 : 20 μm / ISO13385-1 Ø26-150 : 30 μm / ISO13385-1		

